



PEUGEOT **RIFTER**

PRICES - EQUIPMENT - TECHNICAL SPECIFICATIONS

Effective from 1st September 2024(J0) Model Year

PEUGEOT E-RIFTER

NEW E-RIFTER

New PEUGEOT E-RIFTER represents a step forward in electrification, with a range of up to 343 km, while retaining the qualities that have made this multipurpose leisure vehicle such a success, including a comfortable, spacious and modular passenger compartment, a high level of technology, and an attractive exterior design.

E-RIFTER features the brand's new design characteristics inside and out, combining a robust and stylish exterior with a comfortable and inviting interior. The new E-RIFTER has a completely updated front end, including a new radiator grille featuring the PEUGEOT shield, a modernised front bumper design and new front headlights featuring the brand's iconic three-claw light signature.

STANDARD BY EDITION


PRICES

EQUIPMENT

CLUBBLE CRASS

DIMENSIONS





ALLURE

TECHNOLOGY AND INFOTAINMENT

- Peugeot i-Connect infotainment system featuring:
- IVI MID: Radio AM/FM/DAB
- 10" HD Touch screen with Mirror Screen (WiFi)
- 4G connectivity + "OK Peugeot" intelligent voice assistant + E-call + A-call
- Two speakers G two tweeters
- Apple Carplay/Android Auto
- 1x USB Type C (Data G charge), 1 x USB Type C (Charge Only)
- Audio Controls through steering wheel buttons
- Connected Services
- Short Antenna (200mm)

LIGHTING AND VISIBILITY

- Front Fog Lights
- EcoLED Headlights

INTERIOR

- Paddles for regenerative braking selection. Three levels - light; medium; strong
- Heated Leather Steering Wheel
- Electronic parking brake
- 2x 3-Button Keys (lock, load area unlock, full car unlock)
- Manual Aircon w/air recirculation facility
- 12 volt socket in dashboard
- 10" Digital Cluster
- Electric child security

- 2x 3-point seatbelts Row-1; 3x 3-point seatbelts Row-2 Driver: double action Passenger: simple action 2nd row: simple action Central 2nd row: no action
- Driver and passenger not fastened seat belt warning with detection for passenger
- Driver and passanger front airbag for NCAP + side Row-1 airbag + curtain Row-1G Row-2 airbag
- 2x electric window lifter (Row-1) Electric and heated exterior mirror with temperature probe, no puddle light, no side indicator
- Central Rearview mirror
- Passenger car complete roof garnish with overhead storage (capucine). Individual roof light and grap handle for Row-1in the overhead storage and Row-2. Trunk area light.
- Sunvisor with ticket holder and mirror and lighting. Cover on driver and without mirror on passenger side.
- 4x tie bracket points on trunk lower area
- Luggage cover
- Floor trim (Row-1; Row-2; Row-3): fabric carpet
- 1 opened storage in front of the cluster, 1 closed glove compartment in the lower part (opened in Right Hand Drive: RHD). 1 closed cooled glove compartment in the upper part on the passenger side





Please note images shown may differ from the specification listed. Please consult your retailer for more details.

STANDARD BY EDITION	PRICES	EQUIPMENT	SAFETY TECHNOLOGY	OPTIONS	COLOURS, WHEELS G INTERIOR	TECHNICAL	EXTERIOI DIMENSIOI

INTERIOR DIMENSIONS

ALLURE

COMFORT AND CONVENIENCE

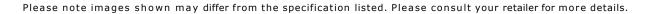
- Row-1 "Comfort Seat". Ergonomic 6-way Driver's Seat (Reach/Rake/Height) with Lumbar/Armrest.
- Row-1-"Comfort Seat". 4-way Passenger Seat (Reach/ Rake) with Armrest. Shelves and storage on back of seat.
- Row-2 Bench 2/3 (left) -1/3 (right). Splitfold back foldable bench seat with 3 headrests. Isofix system in each place.
- Row-3 2 individual removable and tiltable seats with headrest. Seat adjustable in 2 way (X). Standard on XL.

DRIVER ASSISTANCE

- Visiopark 180 & Rear Parking Sensors
- Tyre Pressure Monitoring System (Indirect)
- Automatic on/off headlight control
- Rain-sensitive windscreen wipers
- High Beam Assist
- Rear parking sensors
- Electronic Stablility Control and ABS with Hill Start Assist, EBA and EBFD
- Cruise control with speed limiter
- Lane Keeping Assist
- Advanced Emergency Braking System
- Intelligent Speed Assistance Speed Limit Information
- Driver Attention Alert level-3

WHEELS, TYRES AND EXTERIOR STYLE

- 1 sliding door with opening window (right), 1 opening window (left), 2 windows in row 3
- Rear tailgate, with heating system and wiper
- Roof bar predisposition / roof rack predisposition
- Body Colour Front Fascia
- Painted Door handle 1 lock driver side
- Tinted Windows in Row-
- 2
- Sliding door rail with short grained trim
- Painted Rearview mirror cover black
- License plate light support (tailgate): Bodycolor
- Toolbox on board (this is not a Tyre Repair Kit)
- Side protection + wheel covers
- Black mass tinted crossover flap,
- Black mass tinted central zone
- Ground clearance upsize (Worksite Kit)
- 16" 'Baiona' alloy wheels



STANDARD SAFETY COLOURS, TECHNICAL PRICES EQUIPMENT OPTIONS BY EDITION TECHNOLOGY WHEELS GINTERIOR



INTERIOR DIMENSIONS

GT

TECHNOLOGY AND INFOTAINMENT

- Peugeot i-Connect infotainment system featuring:
- IVI High: Radio AM/FM/DAB
- 10" HD Touch screen with Mirror Screen (WiFi)
- 4G connectivity + "OK Peugeot" intelligent voice assistant + E-call + A-call
- Four speakers Gtwo tweeters
- Apple Carplay/Android Auto
- 1 x USB Type C (Data G charge), 1 x USB Type C (Charge Only)
- Audio Controls through steering wheel buttons
- Connected Services Navigation
- 11kW Tri-phase On Board Charger (EV only)

LIGHTING AND VISIBILITY

- Front Fog Lights
- EcoLED Headlights

INTERIOR


- Paddles for regenerative braking selection. Three levels - light; medium; strong
- GT Leather Steering Wheel
- Electronic parking brake
- 2x 3-Button Keys (lock, load area unlock, full car unlock)
- Automatic air conditioning system (dual zone) with automatic recirculation system.
- 12 volt socket in dashboard 12 volt socket in Row-2
- 10" Digital Cluster

- Electric child security
- 2x 3-point seatbelts Row-1; 3x 3-point seatbelts Row-2 Driver: double action Passenger: simple action 2nd row: simple action Central 2nd row: no action
- Driver and passenger not fastened seat belt warning with detection for passenger
- Driver and passanger front airbag for NCAP + side Row - 1 airbag + curtain Row-1G Row-2 airbag
- 4x automatic (one-touch-up) window lifter (Row-1 and Row-2)

Electric, heated and foldable exterior mirror with temperature probe, no puddle light, no side indicator

- Central Rearview mirror
- Passenger car complete roof garnish with overhead storage (capucine). Individual roof light and grap handle for Row-1 in the overhead storage and Row-2. Trunk area light.
- Sunvisor with ticket holder and mirror and lighting. Cover on driver and without mirror on passenger side.
- 4x tie bracket points on trunk lower area
- Luggage cover
- Floor trim (Row-1; Row-2; Row-3): fabric carpet





EQUIPMENT

COLOURS, WHEELS GINTERIOR

TECHNICAL

DIMENSIONS

номе 🕋

INTERIOR DIMENSIONS

GT

COMFORT AND CONVENIENCE

- Row-1-Individual electric codriver seat with armrest G folding shelf
- Row-1-Individual codriver seat with armrest G folding shelf. Front seats electric, heated and massage
- Row-2 Individual foldable seats with 3 headrests. Isofix system in each place

WHEELS, TYRES AND EXTERIOR STYLE

- Dual Sliding Doors with Electrical Windows
- Rear tailgate with dark tinted window, with heating system and wiper
- Simple longitudinal roof bar high gloss black
- Dark Tinted Windows in Row-2
- Body Colour Front Fascia including skidplate
- Painted Door handle 1 lock driver side
- Sliding door rail with trim (bodycolor)
- Painted Rearview mirror cover black
- License plate light support (tailgate): Bodycolor
- Toolbox on board (this is **not** a Tyre Repair Kit)
- Side protection + wheel covers Crossover flap bumper Black mass tinted crossover flap, Black mass tinted central zone Grey mass tinted shoe
- Ground clearance upsize (All Road / Worksite Kit)
- 17" Alloy Wheel style Cerva (AORAKI)

DRIVER ASSISTANCE


- Tyre Pressure Monitoring System (Indirect)
- Automatic on/off headlight control
- Rain-sensitive windscreen wipers
- High Beam Assist
- Rear parking sensors
- Visiopark 180 camera
- Electronic Stablility Control and ABS with Hill Start Assist, EBA and EBFD
- Cruise control with speed limiter
- Lane Keeping Assist
- Advanced Emergency Braking System
- Intelligent Speed Assistance Speed Limit Information
- Driver Attention Alert level-3
- Highway Integrated Assist (HIA): Adaptive Cruise Control with a stop and go system (ACC stop G go) coupled with Lane Positioning Assist (LPA) extended panels recognition (e-TSR). AEBS3

ANDARD	
FDITION	

ST

ΒY

EQUIPMENT



DIMENSIONS

INFORMATION

PEUGEOT E-RIFTER | PRICES

		Fuel	Electrical Range	Speed	WLTP C02	Tax Band	Annual Road Tax	** RRSP Before State Subsidies
	e-Rifter Standard Electric 50kWh 100 Allure	Electric	343 (Provisional)	1-Speed	0	A	€120	€44,995
ALLURE	e-Rifter Long Electric 50kWh 100 Allure	Electric	343 (Provisional)	1-Speed	0	A	€120	€45,995
	e-Rifter Standard Electric 50kWh 100 GT	Electric	343 (Provisional)	1-Speed	0	A	€120	€46,495
GT	e-Rifter Long Electric 50kWh 100 GT	Electric	343 (Provisional)	1-Speed	0	A	€120	€47,995

WLTP data currently being approved. Minimum - maximum mixed WTLP CO2 emissions on the engine The CO2 emissions from the vehicle depend on the version selected as well as the options on the vehicle.

**Dealer delivery related charges, metallic paint and tyre recycling levy not included.


***Includes SEAI grant and VRT rebate & Dealer delivery related charges, metallic paint and tyre recycling levy not included.

(1) The CO2 emissions entered are mixed and expressed in grams per kilometre. The fuel consumption and CO2 emission values provided comply with WLTP approval (EU regulation 2017/948). Since 1 September 2018, new vehicles are approved on the basis of the worldwide harmonised light-duty vehicles test procedure (WLTP), which is a new, more realistic test procedure to measure fuel consumption and CO₂ emissions. This WLTP procedure fully replaces the New European Driving Cycle (NEDC), which was the previous test procedure are, in many cases, higher than those measured according to the NEDC procedure. The fuel consumption and CO2 emission values may vary depending on specific equipment, options and types of tyres. Contact your point-of-sale for more information. More information on <u>www.peugeot.ie</u>

STANDARD BY EDITION	PRICES	EQUIPMENT	SAFETY TECHNOLOGY	OPTIONS	COLOURS, WHEELS G INTERIOR	TECHNICAL	EXTERIO DIMENSIO
------------------------	--------	-----------	----------------------	---------	-------------------------------	-----------	---------------------



номе 🕋



INTERIOR DIMENSIONS

ALLURE

PEUGEOT RIFTERE WAV | PRICES

	Engine	Fuel	Speed	WLTP CO2	Tax Band	Annual Road Tax	RRSP
	Rifter Long Allure 1.5L BlueHDi 100	Diesel	6-Speed	145	C1	€270	€37,995
GF	Rifter Long Allure 1.5L BlueHDi 130 EAT8 SGS	Diesel	8-Speed	151	C2	€280	€44,995



WLTP data currently being approved. Minimum - maximum mixed WTLP CO2 emissions on the engine The CO2 emissions from the vehicle depend on the version selected as well as the options on the vehicle.

**Dealer delivery related charges, metallic paint and tyre recycling levy not included.

***Includes SEAI grant and VRT rebate & Dealer delivery related charges, metallic paint and tyre recycling levy not included.

(1) The CO2 emissions entered are mixed and expressed in grams per kilometre. The fuel consumption and CO2 emission values proved on the basis of the worldwide harmonised light-duty vehicles test procedure (WLTP), which is a new, more realistic test procedure to measure fuel consumption and CO2 emissions. This WLTP procedure fully replaces the New European Driving Cycle (NEDC), which was the previous test procedure. As the test conditions are more realistic, the fuel consumption and CO2 emissions measured according to the WLTP procedure. As the test conditions are more realistic, the fuel consumption and CO2 mission values may vary depending on specific equipment ontions and types of tyres. Contact your point-of-sale for more information. More information on www.peugeot.ie

	··	· · · · / · · · · · · · · · · · · · · ·					
STANDARD BY EDITION	PRICES	EQUIPMENT	SAFETY TECHNOLOGY	OPTIONS	COLOURS, WHEELS GINTERIOR	TECHNICAL	EXTERIO DIMENSIO

INTERIOR DIMENSIONS

PEUGEOT E-RIFTER | EXPLORE THE RANGE

SAFETY TECHNOLOGY

The E-Rifter is fitted with numerous driving and manoeuvring assistance systems to increase your comfort and safety.



Advanced Emergency Braking System (Standard on all versions)

An intelligent autonomous braking system designed to avoid a collision or limit its severity by reducing the vehicle's speed. The system is triggered if the driver does not react quickly enough, by activating the vehicle's brakes.

Lane Keeping Assist (Standard on all versions)

This intelligent system positions the car centrally in the lane of travel, applying left and right trajectory corrections accordingly, whilst the adptative cruise control maintains speed and distance from the traffic ahead.

Adaptive Cruise Control with Stop G Go Function (Standard on GT)

The ACC Stop and Go system, which can be controlled via steering wheel mounted controls provides two key functions:

- in line with the vehicle distance setting selected by the driver.

STANDARD BY EDITION

EQUIPMENT

OPTIONS

COLOURS, WHEELS GINTERIOR

TECHNICAL

DIMENSIONS

• Automatically maintains vehicle speed at the reference speed set by the driver • Automatically adjusts vehicle speed to keep a safe distance from the vehicle in front,



PEUGEOT E-RIFTER | OPTIONS

KEY:	●STANDARD	OOPTIONAL	— UNAVAILABLE
	• STARDARD	O OI HIOHME	

DESCRIPTION	OPTION CODE
SAFETY/SECURITY	
Remote control ultrasonic security alarm system	AB13
EXTERIOR/INTERIOR STYLE	
Multipurpose roof (Zenith Roof)	OU01
Drive Assist Pack	
- Highway Integrated Assist (HIA)	
- Adaptive Cruise Control with Stop G Go (ACC)	
-Lane Positioning Assist (LPA)	ZVL0
-AEBS3	
- Extended Panels Recognition (e-TSR)	
Style Pack	
- 16" Alloy Wheels	
- Opening tailgate window	
- Overtinted electric windows	Ј6ТМ
- Electric foldable mirrors	
- 3 individual seats	
- Roof bars	

STANDARD BY EDITION	PRICES	EQUIPMENT	SAFETY TECHNOLOGY	OPTIONS	COLOURS, WHEELS G INTERIOR	TECHNICAL	EXTERI DIMENSI

ALLURE	GT
€450	€450
-	€1,125
€2,025	٠
€1,350	٠

PEUGEOT E-RIFTER | COLOURS, WHEELS AND INTERIOR

DESCRIPTION	ALLURE	GT
INTERIOR TRIM	Chine Dark Grey Fabric CRFX	Casual Chine Dark Grey Fabric CSFY
SOLID	Ice White POPR	Ice White POPR
	Cumulus Grey M0F4	Cumulus Grey M0F4
METALLIC	Kiama Blue *NEW* ONM6	Kiama Blue *NEW* ONM6
	Nera Black M09V	Nera Black M09V
	Sirkka Green *NEW* M04Q	Sirkka Green *NEW* M04Q



STANDARD BY EDITION

< >

EQUIPMENT

OPTIONS

COLOURS, WHEELS GINTERIOR

TECHNICAL

EXTERIOR DIMENSIONS

INTERIOR DIMENSIONS

PEUGEOT E-RIFTER | TECHNICAL (2/3)

DESCRIPTION

BATTERY ELECTRIC VEHICLE 50 KWH

260 / 3674

100 (136) / 5500

Automatic electric drive with fixed gear ratio

Every 25,000 miles or 2 years (whichever

comes sooner).

8 years/100,000 km/70% capacity

22h 30m (100%) 6h 43m (100%) 4h 50m (100%) 38m (0 to 80%)

ELECTRIC MOTOR

Torque Nm Max power CEE (kW (PS)/rpm)

TRANSMISSION

Gearbox

SERVICE

BATTERY WARRANTY

CHARGING TIMES

Domestic electrical plug - Type 2 Socket	
Single Phase Wallbox (7.4kW) - Type 2 Socket	
Three Phase Wallbox (11kW) - Type 2 Socket	
Rapid (DC) Charging (100 kW) - CCS Socket	

PERFORMANCE (ALL FIGURES DRIVER ALONE)

WLTP Range	343
Max speed (kph)	133
Acceleration (0-62 mph)	ТВС

NEW E-RIFTER

STANDARD BY EDITION

EQUIPMENT

OPTIONS



PEUGEOT RIFTER | TECHNICAL (3/3)

DESCRIPTION

1.5L BLUEHDI 100 SGS

1499cc твс 75kw @ 3750

> Diesel Euro 6 EA 68

 	_	 	
		 N	
	•••	 .	

Capacity
Torque Nm
Max power CEE (kW (PS)/rpm)
Fuel/induction system
Emission Compliance
Sound Level


TRANSMISSION

Automatic electric drive with fixed gear ratio
Every 25,000 km or 1 year (whichever comes sooner).

WLTP CO2

Combined C02 emissions	145
NoX	44.4
PERFORMANCE (ALL FIGURES DRIVER Alone)	
Max speed (kph)	172
Acceleration (0-62 mph)	ТВС

These figures are provisional only and are awaiting WLTP confirmed figures.



EQUIPMENT

SAFETY TECHNOLOGY

OPTIONS

COLOURS, WHEELS GINTERIOR

TECHNICAL

EXTERIOR DIMENSIONS

INTERIOR DIMENSIONS

PEUGEOT E-RIFTER | EXTERIOR DIMENSIONS

DIMENSIONS - MM; VOLUME - M3	STANDARD	LONG
DIMENSIONS OF REAR DOORS (MM)*		
Maximum width of rear doors	1241	1241
	11241	11241
Maximum height of rear doors		_
Minimum load sill height	616	616
Maximum load sill height	621	620
DIMENSIONS OF SIDE DOORS (MM)		
Width of aperture	737	737
Height of aperture	1154	1154
DIMENSIONS - MM; VOLUME - M3	STANDARD	LONG
DIMENSIONS MM, VOLOME MS	STANDARD	LONG
INTERIOR DIMENSIONS (MM)	I	I
Maximum load height	1200	1200
Maximum load length (with folding 1st row passenger seat)	2700	3050
Load length (behind the 1st row)	1880	2230
Load width between wheel arches	1195	1195
Maximum waiste width 1st row / 2nd row /	ТВС	ТВС
3rd row		
INTERIOR VOLUMES (L)* (SEE OVER 6.3)		
Boot load volume (seat height)	ТВС	ТВС
Boot load volume (roof height)	ТВС	ТВС
TURNING CIRCLE (M)		
Turning circle between kerbs	ТВС	ТВС
Turning circle between walls	ТВС	ТВС



WLTP data currently being approved. Minimum - maximum mixed WTLP CO2 emissions on the engine The CO2 emissions from the vehicle depend on the version selected as well as the options on the vehicle. **Dealer delivery related charges, metallic paint and tyre recycling levy not included.

***Includes SEAI grant and VRT rebate & Dealer delivery related charges, metallic paint and tyre recycling levy not included.

(1) The CO2 emissions entered are mixed and expressed in grams per kilometre. The fuel consumption and CO2 emission values provided comply with WLTP), which is a new, more realistic test procedure to measure fuel consumption and CO₂ emissions. This WLTP procedure are, in many cases, higher than Driving Cycle (NEDC), which was the previous test procedure are, in many cases, higher than those measured according to the NEDC procedure. The fuel consumption and CO₂ emission values may vary depending on specific equipment, options and types of types. Contact your point-of-sale for more information. More information on www.peugeot.ie

······································	P P		/				
STANDARD BY EDITION	PRICES	EQUIPMENT	SAFETY TECHNOLOGY	OPTIONS	COLOURS, WHEELS G INTERIOR	TECHNICAL	EXTERIO DIMENSIO

INTERIOR DIMENSIONS

PEUGEOT E-RIFTER | EXPLORE THE RANGE



PEUGEOT **E-RIFTER**



STANDARD BY EDITION

<

>

PRICES

EQUIPMENT

SAFETY TECHNOLOGY



INTERIOR DIMENSIONS